# MPEG VIDEO TRANSMISSION OVER ERROR-RESILIENT AWGN WIRELESS CHANNEL

# GHAIDA. A. AL-SUHAIL, Ph.D. and TURKI Y. ABDALLAH, Ph.D.

# Computer Engineering Department, College of Engineering Basrah University, Basrah, IRAQ

## Email: gaida alsuhail@yahoo.com, protryounis@yahoo.com

Abstract -- The goal is how to estimate video quality of MPEG TCP-Friendly video streaming over robust wireless channel against frequent packet loss. In this paper, a Forward-Error-Correction (FEC) scheme is used as an intra-protection control over an Additive White Gaussian Noise (AWGN) wireless channel behind wired links. For this purpose, we propose Variable Frame Rate based on TCP-Friendly Rate Control (VFR-TCP) algorithm to evaluate the predicted frame rate of MPEG-4 video streaming. Quality of Service (QoS) is also evaluated by the predicted quantizer scale Q for the case that the network throughput is assumed to be equal to the required bandwidth. As a result, we obtained a good and reasonable perceived video quality over a noisy wireless channel, by varying the channel error rate or the channel SNR where AWGN and a coded BPSK scheme are dominated.

# إرسال الإشارة المرنية عبر قناة لاسلكية مُضّادة لأخطاء الضوضاء البيضاء

د. غيداء عبد الرزاق السهيل د. تركي يونس عبدالله

النقل TCP-Friendly عبر قناة لاسكلية ضد الفقد المتكررلرزمة الفيديو. تم استخدام تقنية تصحيح الخطا الامامي (FEC) كطريقة سيطرة حماية داخلية عبر قناة لاسلكية ذات ضوضاء مضافة من نوع كاوس (AWGN) واقعة في نهاية التوصيلات السلكية من الشبكة. ومن آجل ذلك، اقترحنا خوارزمية جديدة تدعى بـــ(VFR-TCP) -اي خوارزمية معدل النقل للبروت وكول TCP-Friendly المعتمدة على معدل تغير الصورة - لغرض تقييم معدل الصورة المتوقع لسريان الفيديو نوع MPEG-4.

تمم ايضا تقييم جودة الخدمة عن طريق معامل الجودة المتوقع لحالة أفتراض عطاء الشبكة يكون مساويا الى سعة النطاق المطلوبة. وبالنتيجة، تـم الحصول على نتائج معقولة لجودة الفيديو المُتوقع عبر قناة لاسكلية ذات ضوضاء، عندما يكون هناك تغير في معدل حدوث الخطا في القناة أو نسبة قوة الأشارة-الى-الضوضاء للقناة العاملة في حال استخدام كلّ من الضوضاء البيضاء ومعها تضمين مفتّاج الازاحة تنائي الطور BPSK عبر القناة.

Key-Words: - MPEG, TCP-Friendly, Video streaming, Wireless video, QoS, FEC.

#### **1** Introduction

Practically, the major challenges of video transmission over wireless links are to deal with low bandwidth and high error rates due to noise, interference, fading and shadowing. The bit stream video over noisy channel introduces symbol or bit errors causing packets corruption, which leads to degradation in the quality of reconstructed

video sequence [1-4]. Several researches introduce different approaches such as adaptive modulation, error-resilience and adaptive rate control to reduce or mitigate the effects of wireless channel variations on the video quality at the receiver [2-5].

To provide a high quality of service (QoS) for video applications, i.e., high video play-

Basrah Journal for Engineering Science /2007

out quality, at high loss rates of wireless links, it is important to use error-resilience [3-7]. The physical layer mainly introduces a quick estimate of the performance over wireless link e.g. symbol or bit error rate (BER) versus Signal-to-Noise ratio (SNR) due to an Additive White Gaussian Noise (AWGN) over wireless channel. In this paper, we analyzed influences of a noisy wireless channel on the perceived video quality in terms of the frame rate and the quantizer scale, by varying the channel error rate or the channel SNR where AWGN and a coded modulation scheme are dominated.

The goal is how to estimate video quality of MPEG TCP-Friendly flow over wireless channel based FEC. A redundancy of Forward-Error Correction (FEC) depends on adding repair data along the original one such that packets can be repaired at the additional without any receiver transmission from the sender. FEC requires no feedback so it is efficient for random bit errors or burst errors of limited length over real-time multimedia traffic. For this purpose, we consider an encoded BPSK scheme over (Bi-Phase-Shift-Keying) AWGN wireless channel when the channel condition is in bad state. Hamming code is employed as a FEC in order to improve the effective range of channel SNR. In addition, we propose MPEG VFR-TCP model (Variable Frame Rate based on TCP-Friendly Rate Control) in [8] to estimate the predicted frame rate for MPEG-4 video streaming. Quality of service (QoS) is also evaluated by the predicted quantizer scale Q.

The rest of paper is organized as: Section 2 investigates the problem formulation.
Simulation results are explained in Section 3. Finally, Section 4 concludes the paper.

# 2 Proposed Model Formulation 2.1 Video Quality

In MPEG coding, specific quantizer scale against each block of 16x16 pixels is

Basrah Journal for Engineering Science /2007

performed. For large quantizer scale, the quality of decoded block becomes poor. It means this scale leads to degrade image SNR values [6]. On the other hand, the timely resolution is related to the number of frames per second [fps]. This rate can be regulated by means of a frame dropping technique. The required bandwidth BW(R,Q,F) in [bps] can be estimated in terms of spatial resolution (R [pixels]), PSNR resolution (Q) and the timely resolution (F [fps]) as

$$BW_{R,Q,F} \cong \left(\frac{1}{3.1}\right)^{\log\left(\frac{R}{640\times480}\right)} \left(0.15 + \frac{9.707}{Q} + \frac{4.314}{Q^2}\right) \times \frac{F}{30} BW_{base}$$
(1)

 $BW_{base}$  indicates the peak bit rate of the reference stream [7,8].

## **2.2 Wireless Channel Model**

A typical model of video streaming over wired and wireless links can be considered as shown in Fig. 1. The wireless link is characterized by available bandwidth  $B_w$ and packet loss rate  $p_w$ . We consider using a TCP-Friendly Rate Control (TFRC) scheme [5,6] as an underlying rate control and adjusting video traffic to the channel condition, i.e., the available bandwidth. The target sending rate T of a TFRC session is derived as [6],

$$T = \frac{S}{t_{RTT} \sqrt{\frac{2p}{3}} + t_{RTO}(\sqrt{\frac{27p}{8}})p(1+32p^2)}$$
(2)

where p stands for the packet loss probability, i.e., loss event rate, S is the packet size [byte],  $t_{RTT}$  is the round-trip time [sec], and  $t_{RTO}$  is the TCP retransmit time out value [sec]. By regarding T as the available bandwidth for video streaming and adjusting the video traffic, we can expect the high-quality video play-out at a

receiver. In effect, a server cannot distinguish packet losses caused by bit errors on wireless links from those caused by buffer overflow.

A brief scenario can be applied when there is no cross-traffic at either node 1 or node 2. The wireless link is assumed to be bottleneck of the network by meaning no congestion at node 1. Packet loss is assumed only due to wireless channel bit errors and the buffer at node 2 does not overflow, as  $p_c = 0$ . In consequence,  $t_{RTT} = t_{RTT \min}$ , i.e., the minimum RTT, if  $T \le B_w$  [5,9]. Here,  $B_w$  is assumed limited constant bandwidth and  $p_w$  is to be random and stationary [5]. The backward route from receiver r to server s is assumed to be congestion-free but not error-free due to bit errors.

In this scenario, the video sending rate is smaller than the bottleneck bandwidth and should not cause any network instability, i.e., congestion collapse. Additionally, the optimal control should result in the highest possible throughput and the lowest packet loss rate. To derive the target sending rate which satisfies them by using Eq. (2), packet loss rate p is now defined by two independent loss rates  $p_w$ and  $p_c$ as,  $p = p_w + (1 - p_w)p_c$ . Since  $p_w$  gives the lower-bound for p if  $p_c = 0$ , the upperbound of the network throughput becomes,

$$T \le \frac{S}{t_{RTTmin} \sqrt{\frac{2p_{w}}{3}} + t_{RTO} (\sqrt{\frac{27p_{w}}{8}}) p_{w} (1 + 32p_{w}^{2})} = T_{b}$$
(3)

Hence, for an under-utilized channel,  $T_b < B_w$  holds when only one TFRC connection exists. To obtain  $p_w$ , for robust transmission over wireless link when a bit corruption probability is high and without altering the sending rate it needs to repair the losses locally using FEC. A coded BPSK scheme based on Hamming code is examined to improve effective channel SNR per bit over wireless link. Therefore,  $p_b(n,m)$  block error probability for coded BPSK is defined by [1] as,

$$p_b(n,m) \le (2^m - 1) \left( \sqrt{2d_{\min} \frac{R_c E_b}{N_o}} \right)$$
(4)

where  $d_{\min} = n - m$  represents a minimum distance in Hamming code, *m* is being symbol length, for example m = 4 or 10 bits, and *n* is coded block.  $R_c$  is code rate.  $\gamma = 2E_b/N_o$  represents the total channel SNR of a BPSK channel. The Gaussian cumulative distribution function is being Q(.). With an ideal assumption that any bit error in a packet leads to a loss of the whole packet, we can estimate the packet loss probability  $p_w$  as the channel symbol error rate,  $p_b(n,m)$ , when channel bit error rate is high.

#### 2.3 MPEG Packet-loss Model

We propose our MPEG VFR-TCP model in [8,9], as an algorithm to estimate the number of playable frames at a receiver. Random and stationary packet losses occur over robust wireless channel. We adopt a frame-dropping mechanism to compensate the varying TCP-Friendly sending rate. Frames are dropped, or lost, by corruption of packets. If the quality of a frame in terms of PSNR falls below a  $PSNR_{threshold}$ , the frame is considered lost. The resultant frame rate F can be estimated as follows. When we consider the Bernoulli packet loss model, the observed frame rate F can be expressed as,

$$F = G \cdot S_{GOPsize} \left( 1 - \phi \right) \tag{5}$$

where  $\phi$  is the "frame drop rate", G corresponds to the number of GoPs per second [6] and  $S_{GOPSIZE}$  is the number of frames in a GoP (Group of Picture). The

مجلة البصرة للعلوم الهندسية /2007 Basrah Journal for Engineering Science /2007

$$\phi = \sum_{i} P(f_i) \cdot P(\overline{F} \mid f_i)$$
(6)

where *i* runs over the three frame types (I, P, and B),  $\overline{F}$  represents the event that a frame is "useless" because the quality falls below quality threshold  $PSNR_{threshold}$ , and  $f_i$  is the event that the type of the frame is *i*. The *a priori* probability  $P(f_i)$  can be determined directly from the structure of a stream [10].

### **3 Simulation Results**

We obtained simulation results using a typical 1xRTT CDMA wireless network model summarized in Table 1 [5,6,9].

We have changed SNR of a wireless TCP-Friendly channel to evaluate the video only one of throughput connection. Figure 2 shows the code gain of Eq. (4) which improves the effective range of channel SNR (or channel error rate) as compared with that in [5,8]. As shown in Fig. 3 (a), the expected frame rate increases over operating channel SNR range up to 20 [fps] at 5.68 [dB] with  $p_w = 0.33\%$ . While Fig. 3 (b) illustrates predicted frame rate of 20 [fps] obtained over improved channel SNR range usingerror control scheme of Hamming code (7,4), by meaning at low range of channel SNR when the wireless channel state is poor. Moreover, Nicholas model, in [10], depicts more improvement in playable frame rate up to 30 [fps]. This is the highest among all, but the rate is not TCP-Friendly. But, also it is found that VFR-TCP model introduces a reasonable and good video quality in term of frame rates compared with the rate over Internet [6].

Figure 4 depicts the video quality, in term of Q, as a function of the channel SNR in [dB] for a single TFRC connection. An original video stream has the spatial resolution of 640x480 [pixels], the temporal

resolution of 30 [fps], and the SNR resolution of 10 as a quantizer scale value. The coding rate of the original video stream is 144 [kbps]. Using (1), we derive the SNR scalability Q by substituting the TFRC sending rate as the resultant required bandwidth BW(640 × 480, Q, 30). As a result, it is noticed that the video quality Q is independent on the GoP pattern structure. Also, when error control is used to evaluate the corresponding improvement, it is evident that the quality scale decreases to be less than 10 on low SNR rapidly channel state. Therefore an values of improvement in the perceived user's video quality can be predicted at low channel SNR when FEC is employed.

### 4 Conclusion

In this paper, we presented an MPEG VFR-TCP model for under utilized bandwidth of wireless channel. The proposed work has estimated QoS for the video streaming in terms of frame rate and as well as the factor factor (Quantizer - O). quality Simulation results show that the proposed model introduces a good robust algorithm for only one TFRC connection over wireless link using FEC Hamming codes. It is also found that the VFR-TCP model increases tolerance to packet loss due to high bit errors and achieves a good quality compared with non-TFRC rate transmission in [10]. Further work can be proposed for multi-path fading channel as well as a number of TFRC connections opened during transmission.

#### Acknowledgment

G. A. AL-Suhail thanks RSISE, ANU, in Australia for using their laboratory as well as thanks to Prof. R.S. Fyath, Al-Nahrain University, Baghdad, Iraq and to Prof. N. Wakamiya, Osaka University, Japan for their advices.

#### **References:**

[1] A. Goldsmith, Wireless Communications, New York, NY: Cambridge University, 2005.

[2] N. C. Ericsson, "Adaptive Modulation and Scheduling for Fading Channels," *Proc. of Globecom'99*, pp. 2668 -2672, December 5-9, 1999.

[3] T.C. Wang, H. Fang, and L.G. Chen, "Low-Delay and Error-Robust Wireless Video Transmission for Video Communications," *IEEE Tran. on Circuits and Systems for Video Technology*, Vol. 12, No.12, Dec. 2002, pp. 1049-1058.

[4] Y. Pei and J. W. Modestino, "Multi-Layered Video Transmission over Wireless Channels using an Adaptive Modulation and Coding Scheme," *Proc. of IEEE ICIP*, Vol. 2, pp. 1009-1012, Oct. 2001.

[5] M. Chen and A. Zakhor, "Rate Control for Streaming Video over Wireless", *Proc.* of *INFOCOM 2004*, pp. 1181-1190, March 2004.

[6] H. Wu, M. Claypool, and R. Kinicki, "Adjusting Forward Error Correction with Quality Scaling for Streaming MPEG," *NOSSDAV'05*, pp. 111-116, June 2005.

[7] K. Fukuda, N. Wakamiya, M. Murata, and H. Miyahara, "QoS Mapping between User's Preference and Bandwidth Control for Video Transport," *Proc. of IFIP IWQoS*, pp. 291-302, May 1997.

[8] G. A. AL-Suhail and R.S. Fyath, "Analytical Model for Packet Loss Recovery with TCP-Friendly Bandwidth Based MPEG," *Proc. of*  $6^{th}$  *JIEEEC*, March 14-16, 2006.

[9] G. A. AL-Suhail and N. Wakamiya, "Effective TCP-Friendly Transmission for Video Streaming over AWGN Wireless Channel," *Proc. of 6<sup>th</sup> WSEAS MUSP'06*, China, April 16-18, 2006. [10] N. Feamster, "Adaptive Delivery of Real-Time Streaming Video," Master thesis, Dept. of Elec. Eng. and Comp. Sc., Massachusetts Institute of Technology, May 2001.

Basrah Journal for Engineering Science /2007

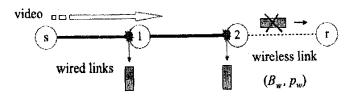


Figure 1: Typical wired/wireless video streaming model.

$t_{RTT} = 168  ms  t_{RTO} \cong 4 t_{RTT}$	S =1 Kbytes I-Frame=25 packets P-Frame=8 packets B-Frame=3 packets
$B_w = 1Mbps$ Peak rate =144kps for one user	
Channel SNR per bit Bit error rate (packet level) $p_w$	6dB to -10dB 0.33%to22%

 Table 1
 Parameters setting in simulation

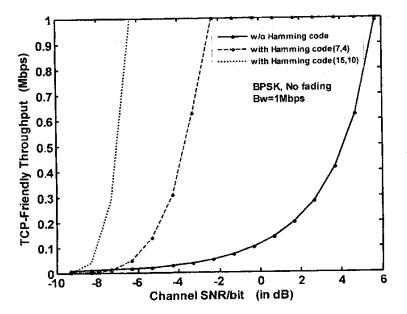
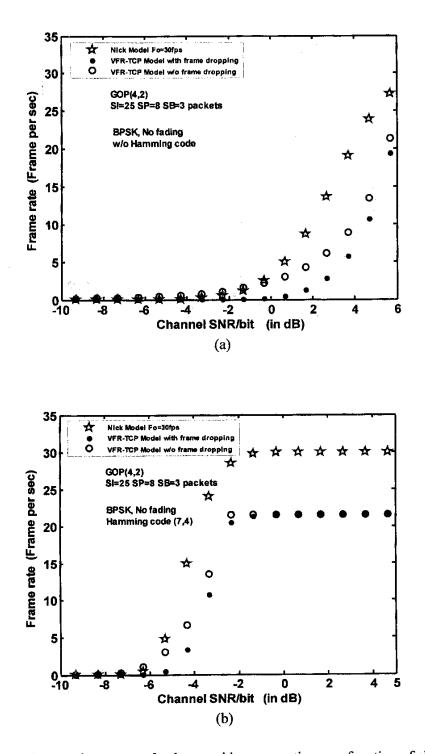
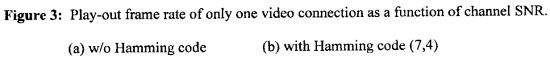


Figure 2: TCP-Friendly throughputs versus channel SNR.





Basrah Journal for Engineering Science /2007

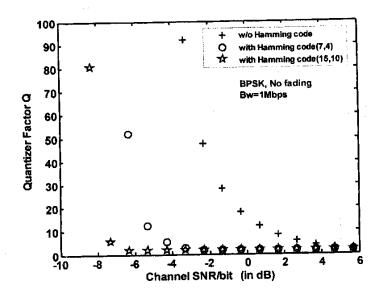


Figure 4: Video quality of one TFRC connection versus the channel SNR.

Basrah Journal for Engineering Science /2007

مجلة البصرة للعلوم الهندسية /2007

64