# Operative Management of Well-Drilling Data Processing (Review) Amel Habeeb Assi

1 Petroleum Engineering Department, College of Engineering, University of Baghdad, Baghdad, Iraq

Article Info	ABSTRACT
Article history:	The Oil Field Manager (OFM) Administration is data base designed to
Received Dec. 27, 2024 Revised Jen., 28, 2025 Accepted March, 2, 2025	introduce researchers to the structure and hierarchy of OFM projects, with a focus on database types and configuration. Throughout the system, engaging with the intuitive software interface through a series of hands-on exercises that simulate practical workflows will be easier. These exercises will guide you in establishing, modifying, and linking OFM to a database. This review
Keywords:	covers the basic usage of the application, helping researcher to understand how to configure and personalize the OFM workspace and create projects. It
Reservoir Data Statistical Management Oil well	also provides an excellent opportunity to explore the primary functionalities of the Oil Field Manager (OFM) software, allowing to create and customize OFM projects effectively. In this review, unlock the essential skills to create impactful graphs and reports while performing crucial data quality checks. The researcher be empowered with the OFM Analysis Dashboard, a dynamic data visualization tool designed to uncover insights for smarter decision-making. Additionally, exploring engaging graphical displays, including GIS map-based representations. This review presents a unique opportunity to dive into the core functionalities of Oil Field Manager (OFM) software, enabling you to effectively analyze and visualize reservoir and production data in a cost-efficient and integrated way. OFM will enhance the crew expertise in data analysis. Finally, using apps like Peloton's MasterView is a foolproof solution for managing well drilling and socketing data. Master View contains tools and applications to organize, collect, monitor, and report on data

#### **Corresponding Author:**

Amel Habeeb Assi Petroleum Engineering Department, College of Engineering, University of Baghdad, Baghdad, Iraq, Aljaderia Baghdad, Iraq Email: <u>amel@coeng.uobaghdad.edu.iq</u>

## 1. INTRODUCTION (10 PT)

Investigation on statistical databases ongoing in the 1970s and succeeded in the 1980s, antedating OLAP [1]. A numeral of systems established based on both interpersonal and object-oriented statistics models. Numerous of these systems established a graph-based demonstration of arithmetical data where one could concept hierarchies of groups using altered attributes, and place the full data under the appropriate categories [2]. One objective of query assessment was to minimize joblessness of computation when replying a user query [3]. An additional significant consideration in planning statistical DBMS is safety so that the distinct information records are not visible to the other user. Numerous strategies are used to accomplish this security containing (i) permitting the user to request only collective queries, (ii) replying a query with a variety of values in place of exact values, (iii) cancelling a user to make recurrent increasingly specific queries which lead to representation actual data values. Reservoir management is a critical process focused on maximizing the production of oil and gas from geological formations [4]. By harnessing the power of data analytics and cutting-edge technology, it significantly boosts recovery efficiency throughout the entire lifecycle of the reservoir [5]. Oil Field Manager software is a well building database which categorizes information into different files, for instant production , water rates, and pressure [6]. That data organization not only achieve efficient information storage and reuse but also make analysis and documentation, to make it better for deriving valuable insights [7]. Achieved by the Schlumberger, OFM is software for solving,

## Dijlah Journal of Engineering Science (DJES)

managing, and analyzing huge field data [8]. It makes a complete platform which give to the engineers effective data storge and organization. Analyzing petroleum-related information, facilitating informed, data-driven decisionmaking that can lead to greater profitability and success [9]. Information storage and processing operation in OFM by using excel sheet done at systematically organizing information, ensuring quick access [10]. This efficient structure not only facilitates effective decision-process but also help the researcher to effortlessly reuse the relevant information and driving effectively [11]. Data optimization harnesses which powerful the analytical instrument and ways designed to completely improve gas and oil operators [12]. By making dynamic data analyzing, the users could pinpoint clues and exactly put solutions, raise production and bringing gain to the industry [13]. Integral data represent key to closed powerful picture by creating a a cohesive data system [14]. OFM provide linking both of production data and reservoir data not to enhances analysis empowers good decision taking, which lead to drive operational success [15]. Real time management of data analysis is a necessary process, as it processes information transform from field reference for instance sensors. That capability gives comprehensive insights and quick responses for operational challenges, specially boosting the overall efficiency and performance [16]. A robust Data Management System (DBMS) acts a specific role in databases effectively management, emplacing that oil field data is well-arrangement within the OFM soft ware[17]. By ensuring a strong data management, data organizations may be improve data access, comprehensive analysis, and ensuring security, which lead to superior information management and retrieval. Embrace those requirement for a future of informed decision taking [18]. Data visualizations enables engineers to get high performance insights and challenges questions, attacking hidden anomalies, and exceptions missing data. This software delivers the basic intelligence requirement for total analysis of wells data and making it compatible [19]. The standard workflows and progressive predictive data analytics, OFM promise effective data investigations and find a good and compatible replacement for the unknown data [20]. It's open architecture facilitates seamless integration across various domains, maximizing the value of all data and workflows processed [21]. Embrace OFM to elevate your analysis and decision-making capabilities. In the oil and gas industry, effective data management is not just important-it's essential [22]. Given the sector's complexity and vast scale, efficient data handling can significantly boost operational efficiency, enhance safety measures, ensure compliance with regulations, and ultimately drive business success [23]. The main aim of this review and study is to emphasize the significance of data management and processing, particularly in an industry as vast as the oil industry, which necessitates thorough data documentation and processing.

## **1.1. Applications of OFM:**

Optimize your performance monitoring and analysis with our advanced production views. Accurately forecast production using our powerful decline and type curve analysis tools. Gain insights into any asset and effortlessly share results that adhere to industry standards. Harness a suite of comprehensive tools to visualize and analyze reservoir and production data, including interactive base maps highlighting production trends, bubble plots, and diagnostic plots. Streamline your analyses with our extensive library of ready-to-use workflow templates, expertly designed for everything from shale production to water flooding. Leveraging cutting-edge GIS technology for visualizing wells and completions enables proactive decision-making, including the evaluation of site access challenges. This approach fosters a deeper understanding of the asset and its surrounding environment, leading to more informed and strategic actions [24].

## 2.Benefits of Current Data Management

Accurate and consistent data is essential for reliable information, significantly reducing the risk of errors. Embracing standardization not only streamlines data analysis but also enhances the quality of reporting. Streamlined Processes: Embrace automation to save valuable time and greatly reduce the risk of human error. Real-Time Monitoring: Take advantage of immediate insights to make swift adjustments that boost production efficiency. Trustworthy data drives effective strategic and operational decisions. • Predictive Analytics: Empowers you to anticipate trends for superior planning outcomes. Eliminate Redundancies: By removing duplicate data entries, you significantly reduce costs and enhance operational efficiency. Maximize Resources: Leveraging accurate data allows for smarter resource allocation, driving better outcomes. Ineffective data management creates a foundation of unreliable data. Simple human errors during data entry can significantly compromise accuracy. Inefficiencies and errors significantly drive up operational costs. Furthermore, delays and mistakes can lead to valuable revenue opportunities slipping away. Effective data management is vital in the oil and gas sector. It not only boosts efficiency but also guarantees compliance, minimizes risks, and fosters innovation. By ranking solid data observes, companies authorize

themselves to brand informed resolutions, cut charges, and remain inexpensive in a challenging market. Acceptance proper statistics management is vital for attaining long-term achievement and sustainability in the manufacturing [25].

## 3. The actual conducts to achieve fields data [26]:

A-The excellence of the information: Data excellence is critical to the achievement of any data organization strategy. It encompasses the accuracy, completeness, consistency, and timeliness of your data. Without high-quality data, administrations risk creation flawed choices, squandering incomes, and supervising valuable opportunities. To protection data superiority, oil company's necessity adopts inclusive data ascendancy policies and ideals, leverage powerful data authentication and purgative tools, and behavior regular monitoring and checking of their data. Capitalizing in data quality today safeguards a more lucrative and sustainable upcoming.

**B. The data security:** is a vital pillar of actual data organization in the oil industry, where data is not only penetrating but also vital. Protecting this information from unauthorized admission, misuse, modification, or loss is supreme. For oil and gas corporations, adopting vigorous data security actions for instance encryption, authentication, approval, and fixed backups is not just sensible, it's authoritative. Additionally, devotion to data privacy rules and controlling values is vital in protection both the company's effects and its reputation. Advancing in these performs not only keeps valued data but also reinforces trust with associates and clienteles.

**C. Information Integration:** Information integration is key for generating a unified and intelligible sight of information gathered from various sources and formats. For oil and gas companies, effective data integration can authorize them to attain a complete accepting of their processes, improve performance, and recognize potential hazards. By leveraging statistics incorporation platforms for instance ETL (extract, transform, load) or ELT (extract, load, transform) apparatuses, lengthways with robust information warehouses or information lakes, these establishments can unlock valuable visions and drive well-versed verdict-making

**D. Information Analysis:** Data investigation is an influential tool that put on statistical, mathematical, and computational approaches to originate valuable visions, patterns, and drifts from information. For oil companies, acceptance data investigation can prime to substantial improvements in development optimization, operative efficiency, budget reduction, and invention. By leveraging progressive data investigation tools, for instance business intelligence (BI) and artificial intelligence (AI) software, alongside with operative data picturing systems, these corporations can unlock their full probable and improvement a competitive advantage in the souk. Effective information organization is crucial for defensive your society and its staffs from information losses, robbery, and openings. By applying robust verification and encryption tools, you can meaningfully improve your data safety. With robust defense in place, you safeguard that energetic company data is not only protected but also effortlessly retrievable in the occasion that the main source converts compromised.

#### 4. Database Administration:

Database management system (DBMS) implements are vital for generating and handling databases, contribution critical purposes like storing, recovery, and enquiring of data. Although these simple structures are significant, many DBMS tools also deliver energetic supplementary functionalities, for instance data defense, access regulator, and analytics. The furthermost operative DBMS tools are considered to holder large-scale information through altered categories of databases, allowing companies to balance efficiently. Furthermore, they often comprise powerful structures corresponding automation and joined third-party incorporations, making them crucial for business evolution.

#### 4.1 Best Database Management Systems Shortlist [27]:

- 1. DB Forge Studio software for MySQL: Finest for interrogation structure with graphic tools
- 2. One Trust: Greatest for businesses in extremely controlled manufacturing
- 3. Studio 3T: Best for MongoDB
- 4. TIBCO Spitfire: Top information imagining features
- 5. Apache Cassandra: Top exposed-basis option
- 6. Click House: Unsurpassed online logical dispensation features
- 7. IBM Db2: Finest safety features
- 8. AWS Neptune: Best availability
- 9. Snowflake: Superlative multi-cloud organization functionality
- 10. Redis: Preeminent storing functionality

## 5. Connecting the Rule of Statistic: Significant Methods and Attitudes for Information organization

#### Dijlah Journal of Engineering Science (DJES) ISSN: Printed: 3078-9656, Online: 3078-9664, paper ID: 25

In the fast-paced world of data science and machine learning, mastering statistical formulas and methodologies is not just beneficial-it's essential. Equipped with a robust grasp of measurements, you can solve the occupied impending of analytical analytics, derive expressive visions from huge datasets, and perfect your appliance learning algorithms with poise. This inclusive guide is intended to equip aiming information scientists and machine learning supporters with the energetic statistics information and assistances you essential to excel in this sensational field. Hold the control of data to raise your work and attain extraordinary results [28].

**a. Mean:** Typifies the sum statistics points ( $\Sigma x_i$ ) shared by entire number of the information points (n), by way of in equation 1.

 $M = \Sigma x_i / n$ 

**b.Median:** signify the mid value in an recognized of statistics well-arranged from smallest to greatest.

c. Standard Deviation (SD): Processes the diffusion of information points from mean  $(\bar{x})$ . An upper standard deviation (SD) argument to a superior feast, as in equation 2.

 $\sqrt{(\Sigma(x_i - \bar{x})^2 / (n - 1))}$ 

**d.** Covariance: Evaluates the linear connotation between two variables for instance x and y, by assessing how they vary from their separate means ( $\bar{x}$  and  $\bar{y}$ ) and as in equation 3.

 $\Sigma((x_i - \bar{x}) * (y_i - \bar{y})) / (n - 1)$ (3)

c. Z-score: Indicates how many standard deviations a definite data point is from the mean, as in equation 4.

 $(x_i - \bar{x}) / SD$ 

#### e. Linear Regression:

The connection between a dependent variable (y) and an independent variable (x) is effectively represented by a straight line, where m indicates the slope and b signifies the y-intercept. This relationship is crucial for understanding how changes in x influence y, as in equation 5 [29].

y = ax + b

(5)

(4)

(1)

(2)

## 6.Oil & Gas Data Management

Information administration in the upstream gas and oil operations is essential for survey, drilling, and production operations. This segment produces large volumes of information from various sources, containing seismic surveys, wells, drilling activities, and production monitoring [30]. Active information management ensures high data quality, easy availability, and interoperability, all of which are crucial for conversant decision-building and optimized operations. A Statistical data organization system is a data administration system designed to obviously handle so termed macro information, i.e., data calculated by different arrangements of summarization, including alliance and classification, as first step. In the statistical data administration system, there are information manipulation operatives that slice and dice the macro information. In numerous statistical databases, one of the objectives is to hide the micro information, in other words, the raw information records from which the macro data are calculated from user enquiries.

#### 6.1. Classification of Gas and Oil Information

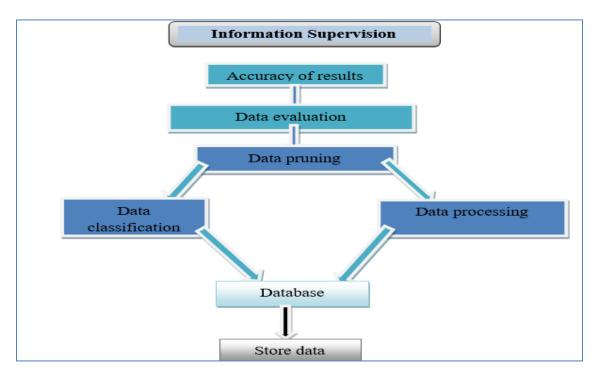
- Seismic Data: Data obtained from seismic surveys employing 2D, 3D, and 4D imaging techniques is • essential for accurately mapping underground structures.
- Reservoir Models: Explore three-dimensional models that vividly illustrate the physical attributes of reservoirs
- Core Samples: Extracting physical rock samples during drilling is essential for accurately analyzing • geological formations, providing valuable insights that drive informed decision-making.
- Properties of fluid: Sympathetic the physical and biochemical belongings of reservoir liquid for instance gas, oil, and water. Which is vital for enhancing extraction progressions and safeguarding resourceful resource administration
- Geochemical Information: Directing a thorough investigation of the chemical belongings of the rocks and fluids, that is vital for correctly categorizing hydrocarbons.
- Geophysical Logs: Perfect capacities of the rock properties are gained by using dedicated tools lowered into the boreholes.
- Petro physical Documents: Sympathetic the rock properties, comprising permeability and porosity, is indispensable for operative reservoir assessment and enhanced resource organization.

Dijlah Journal of Engineering Science (DJES) VI ISSN: Printed: **3078-9656, Online: 3078-9664**, paper ID: 25

- Well Logs: Comprehensive documentation of the geological formations recognized through drilling is crucial, showcasing a diverse variety of logs for the depth examination and up-to-date verdict making.
- Mud Logs: Statistics gained from drilling fluid, surrounding cuttings and the gas interpretations, offers key visions into subsurface circumstances which are vital for informed up-to-date verdict making.
- Production Logs: Ongoing documentation of production rates and other parameters from active wells.
- Pressure Data: Accurate measurements of reservoir and wellbore pressures are crucial for effectively monitoring reservoir health and ensuring optimal performance
- •
- Drilling Reports: Comprehensive reports outlining drilling operations, the equipment employed, and challenges faced provide valuable insights for future projects.
- Flow Rates: Essential data on oil, gas, and water production rates from wells is critical for informed decision-making in the energy sector

## 6. Discussion:

• It is possible for a researcher to obtain many sources and data related to a specific topic when searching for them, but the question here is how the researcher can benefit from and document all of that data with ease and accuracy. Figure 1 and Figure 2 illustrate how data processing and storage can be facilitated.

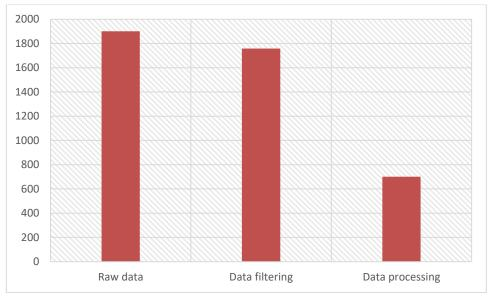


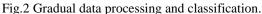
## Fig. 1. Data Management Chart.

Tangent sigmoid function is extra frequently active among activation functions in line for its continuity and flat derivative. The Sigmoid Tangent Function, with the output values between (-1 and 1), given in Eq. 6

$$f(x) = \frac{e^{2x} - 1}{e^{2x} + 1}$$
(6)

Dijlah Journal of Engineering Science (DJES) ISSN: Printed: **3078-9656, Online: 3078-9664**, paper ID: 25





The optimal grouping of significant variables is vital for building a satisfactory prediction model. Identifying the influential input parameters is key in the enlargement of ANN models. Overflowing the desired number of input parameters will lead to an increased network size, diminishing the network's learning speed and enactment. The data used in the model's design were resulting from published literature, historical data, and reports of drilling. They were examined and classified to determine which parameters significantly affect the reliability of drilling problems anticipates through a nonlinear relationship.

This work will consider the following criteria when selecting input parameter.

1) A distribution of parameter values must spread within the databases. This allows the neural network to estimate the function more efficiently.

2) The variable necessity not be independent upon other response variables. A limitation that depends on other input parameters essential also depend on some irrelevant variables. This will allow the variable to reveal details about the well the other variables have not yet indicated.

The final selected input parameters involved nine variables for predicting drilling problems while drilling (dynamic analysis) and eight for predicting problems during tripping operations (static analysis), as demonstrated in Tables 1.

Data	Minimum	Maximum
Measured depth (m)	40	5603
Rotation per minute (rev/min)	20	240
Rate of penetration (m/hr.)	12	60
Flow rate (l/min)	438	1800
Inclination (degree)	33	90
Plastic viscosity (cp)	20	54
Yield point (lb./100 ft <sup>2</sup> )	13	43
Gel 10 min. (lb./100 ft <sup>2</sup> )	12	56

#### Table (1): Input Data Management.

Dijlah Journal of Engineering Science (DJES)

ISSN: Printed: 3078-9656, Online: 3078-9664, paper ID: 25

Lithology 0 8

## 8. Conclusions:

This research summarized the investigation implements and applications, information treating in research: what is it, stages and example. Information dispensation is often misinterpreted as processing or analyzing information, nonetheless it is abundant additional than that. Numerous choices are made built on careful meting out of information, and makes and investigators trust on information to brand true choices. Dispensation information in research is one of the greatest important mechanisms of the investigation progression and can be the alteration between trademarks being successful or not. So the use of data ranges from an investigation study to a comprehensible arrangement in the form of charts, reports, or whatever else that resonates with data investors. The development also delivers setting to the information composed and assistances in making planned problem choices. Finally, statistical methods must be relied upon to analyze data derived from experimental or field studies that are conducted. While missing data is left unaddressed due to lack of awareness of solutions to the problem of missing data.

#### **References:**

- [1] J.R. Mashey, Big data... and the next wave of infrastress, in: Computer Science Division Seminar, University of California, Berkeley, 1997.
- [2] S. Bryson, et al., Visually exploring gigabyte data sets in real time, Common. ACM 42 (8) (1999) 82–90.
- [3] Y. Zhang, T. Huang, E.F. Bompard, Big data analytics in smart grids: a review, Energy informatics 1 (1) (2018) 1–24.
- [4] P.D. Diamantoulakis, V.M. Kapinas, G.K. Karagiannidis, Big data analytics for dynamic energy management in smart grids, Big Data Research 2 (3) (2015)
- [5] M.N.b.M.A. Napiah, Total pipeline integrity management system–PETRONAS gas berhad's practices, in: 3rd Pipeline Technology Conference 2008, 2008.
- [6] U. Sivarajah, et al., Critical analysis of Big Data challenges and analytical methods, J. Bus. Res. 70 (2017) 263– 286.
- [7] H. Lu, et al., Oil and Gas 4.0 era: a systematic review and outlook, Comput. Ind. 111 (2019) 68-90.
- [8] A. Subramaniyan, Putting Analytics to Work for You: Data and Models, 2017.
- [9] P. McMahon, T. Zhang, R. Dwight, Requirements for big data adoption for railway asset management, IEEE Access 8 (2020) 15543–15564.
- [10] E. Baccarelli, et al., Fog of everything: energy-efficient networked computing architectures, research challenges, and a case study, IEEE Access 5 (2017) 9882–9910.94–101.
- [11] N. Mounir, et al., Integrating Big Data: simulation, predictive analytics, real time monitoring, and data warehousing in a single cloud application, in: Offshore Technology Conference, OnePetro, 2018.
- [12] P. Warden, Big Data Glossary, O'Reilly Media, Inc, 2011.
- [13] T. Kudo, et al., A proposal of transaction processing method for MongoDB, Proc. Comput. Sci. 96 (2016) 801– 810.
- [14] V. Manoj, Comparative study of nosql document, column store databases and evaluation of cassandra, Int. J. Database Manag. Syst. 6 (4) (2014) 11.
- [15] H. Patel, et al., Transforming petroleum downstream sector through big data: a holistic review, J. Pet. Explor. Prod. Technol. 10 (6) (2020) 2601–2611.
- [16] Amel H.A., Faleh H.M. Almahdawi,(2020). 'Experimental study of micro silica behavior and its effect on Iraqi cement performance by using x-ray fluorescence analysis'. Iraqi Geological Journal. Vol.53, No. 2E .<u>https://doi.org/10.46717/igj.53.2E.5Ms-2020-11-27</u>

Dijlah Journal of Engineering Science (DJES) ISSN: Printed: **3078-9656, Online: 3078-9664**, paper ID: 25

- [17] Assi A.H., Haiwi, A.A., (2021). 'The Effect of Weighting Materials on the Rheological Properties of Iraqi and Commercial Bentonite in Direct Emulsion'. Iraqi Geological Journal, 54(1F), 110-121. 2021-06-30 <u>https://doi.org/10.46717/igj.54.1F.10ms</u>
- [18]Assi A.H., (2023). 'The Geological Approach to Predict the Abnormal Pore Pressures in Abu Amoud Oil Field Southern Iraq'. Iraqi National Journal of Earth Science.23(2):250-265. http://dx.doi.org/10.33899/earth.2023.140601.1088

[19] Abbas, A.K, <u>Assi, A.H.</u>, <u>Abbas, H.</u>, <u>Almubarak, H.</u>, <u>Saba, M.A.</u>(2019) .'Drill bit selection optimization based on rate of penetration: Application of artificial neural networks and genetic algorithms' Society of Petroleum Engineers - Abu Dhabi International Petroleum Exhibition and Conference ADIP , <u>https://doi.org/10.2118/197241-MS2019</u>

[20]Assi, A.H., Rasheed, Z.F. (2024) 'Studying the Effect of Geological Formation and Formation Water on Drilling Fluid Performance (Case Study)'. Pet. Chem. 64, 739–746. <u>https://doi.org/10.1134/S0965544124050013</u>

[21]Alameedy U., A. Wattan, A.H. Assi, M. Al-JawaD, (2023) 'Empirical Correlation for Determination of Shear Wave Velocitiesfrom Wireline Logs in West Qurna Oil Field'. *Petroleum and Petrochemical Engineering Journal*, Vol.7,NO 2,pp.1-16. <u>https://doi.org/10.23880/ppej-16000346</u>

[22]Amel H. A., Haiwi A.A. (2023), 'Aspects that affected by crude oil prices after Covid-19 and the impression of that in Iraq', AIP Conf. Proc. Vol.2809 (1), 040012. <u>https://doi.org/10.1063/5.0143513</u>

[23]Assi, A.H." The effect of some materials on funnel viscosity reading in water base mud Iraqi Geological Journal,53(1), pp. 32–43

[24] C. Sousa, et al., Applying big data analytics to logistics processes of oil and gas exploration and production through a hybrid modeling and simulation approach, in: Offshore Technology Conference, OTC Brasil, 2015.
[25] A. Sukapradja, et al., Sisi nubi dashboard: implementation of business intelligence in reservoir modelling & synthesis: managing big data and streamline the decision making process, in: SPE/IATMI Asia Pacific Oil & Gas Conference and Exhibition, Society of Petroleum Engineers, 2017.

[26] W. Wu, et al., Retrieving information and discovering knowledge from unstructured data using big data mining technique: heavy oil fields example, in: International Petroleum Technology Conference, 2014. International Petroleum Technology Conference.

[27] S. Phuyal, D. Bista, R. Bista, Challenges, opportunities and future directions of smart manufacturing: a state of art review, Sustainable Futures 2 (2020), 100023.

[28] R.T. Kouzes, et al., The changing paradigm of data-intensive computing, Computer 42 (1) (2009) 26–34.
[29] P. Barnaghi, A. Sheth, C. Henson, From data to actionable knowledge: big data challenges in the web of things [Guest Editors' Introduction], IEEE Intell. Syst. 28 (6) (2013) 6–11.

[30] Layla S. Al-Jaaf, Sameera M. Hamd-Allah. Huff-n-Puff Process for Enhancement Heavy Oil Recovery for the Tertiary Reservoir in the Qaiyarah Oil Field Northern Iraq. Iraqi Geological Journal, Vol. 57, No. 2D, 2024 https://doi.org/10.46717/igj.57.2D.6ms-2024-10-16

## **BIOGRAPHIES OF AUTHORS**



Assist prof.Dr. Amel Habeeb Assi: I obtained bachelor's degree from the University of Baghdad, College of Engineering, Department of Petroleum Engineering in 2008. I obtained a master's degree from the University of Baghdad, College of Engineering, Department of Petroleum Engineering in 2015. I obtained a doctorate degree from the University of Baghdad, College of Engineering, Department of Petroleum Engineering in 2021.I have had 29 research papers in the field of oil well drilling engineering published in peerreviewed scientific journals. I have also participated in numerous scientific conferences, including the Abu Dhabi conference in 2019, the Maysan College conference in 2022, and the University of Technology and Oil Research and Development Center conference in 2023.I have reviewed numerous research papers for peer-reviewed journals, supervised many graduation projects, and contributed to research aimed at minimizing the detrimental impact of the oil industry on the environment at the College of Engineering Exhibition at the University of Baghdad.

## الخلاصة:

إن إدارة مدير حقول النفط (OFM) عبارة عن نظام مصمم لتعريف الباحثين بالهيكل والتسلسل الهرمي لمشاريع ادارة البيانات مع التركيز على أنواع قواعد البيانات وتكوينها. خلال البرنامج، سيكون التعامل مع واجهة البرنامج البديهية من خلال سلسلة من التمارين العملية التي تحاكي سير العمل بطريقة أسهل. من الافضل أن تتقن كباحث مفهوم التحليل الإحصائي للبيانات مع مراعاة ضرورته في كتابة البحث العلمي.أن التحليل الإحصائي للمعلومات يعتبر من أهم المفاهيم التي يجب على الباحث اتقانها بسبب ما للتحليل الإحصائي من دور في الحصول على النتائج في البحث العلمي.حيث أن التحليل الإحصائي للبيانات هي الخطوة الثانية بعد جمع البيانات التي يحتاج إليها الباحث ، حيث يتم في تلك المرحلة ترتيب البيانات التي يتم الحصول عليها من خلال أدوات جمع البيانات المعتمدة في البحث العلمي. تقدم هذه المراجعة البحثيه طرق وادوات فريدة للتعمق في الوظائف الأساسية لبرنامج (OFM) بتعزيز خبرة الطامي. وتوثيقها. يتوم هي تلك المرحلة ترتيب البيانات التي يتم الحصول عليها من خلال أدوات جمع البيانات المعتمدة في البحث العلمي. تقدم هذه المراجعة البحثيه طرق وادوات فريدة للتعمق في الوظائف من خلال أدوات جمع البيانات المعتمدة في البحث العلمي. وتصور بيانات الخزان والإنتاج بشكل فعال بطريقة فعالة من حيث التكلفة. سوف يقوم OFM بتعزيز خبرة الطاقم في تحليل البيانات. وأخيرًا، يعد استخدام تطبيقات مثل Salve من حيث التكلفة. سوف يقوم OFM بتعزيز خبرة الطاقم في تحليل البيانات. وأخيرًا، يعد استخدام تطبيقات مثل Salve من حيث التكلفة. سوف يقوم OFM بتعزيز خبرة الطاقم في تحليل البيانات. وأخيرًا، يعد استخدام تطبيقات مثل MasterView من حيث التكلفة. سوف يقوم OFM بتعزيز خبرة الطاقم في تحليل وتصور بيانات الخران والإنتاج بشكل فعال بطريقة فعالة من حيث التكلفة. موف يقوم OFM معاري البيان وتوثيقها. يحتوي MasterView على البيانات وأخيرًا، يعد استخدام تطبيقات التظيم البيانات وجمعها ومراقبتها وإعداد التقارير عنها.