

Synthesis of some New Derivatives of Triazole using Ortho-Carboxybenzaldehyde as a Synthone

Maysaa K. Al-Mala Khder

Department of Chemistry/ College of Education for Girls/ University of Mosul Moayed S. Al-Jawady Department of Chemistry/ College of Science/ University of Mosul

p-ISSN: 1608-9391 e -ISSN: 2664-2786

Article information

Received: 30/1/2022 Accepted: 13/4/2022

DOI: 10.33899/rjs.2022.175388

corresponding author: <u>Maysaa K. Al-Mala Khder</u> maysaa.emad@uomosul.edu.iq

Moayed S. Al-Jawady moyed.salim@yahoo.com

ABSTRACT

In this work, the 1,2,4-triazole ring was prepared by introducing the starting material ortho-carboxybenzaldehyde (1) in the usual esterification reaction, in ethanol as a solvent and in the presence of concentrated sulfuric acid to give ethyl-2formylbenzoate (2), then introducing the resulting ester in a condensation reaction with thiosemberazide in the presence of ethanol as a solvent to afforded 2-(2-formylbenzoyl)hydrazine-1-carbothioamide (3), which on cyclisation using a solution of sodium hydroxide to obtain the 1.2.4-triazole compound (4), which on treatment with different primary aromatic amines to obtain Schiff bases (5a-e) the prepared Schiff bases were introduced into a reaction with chloroacetyl chloride in the presence of triethylamine as an auxiliary base for the reaction to prepare the tetracyclic azitidinone compounds (beta-lactams) (6a-e) along with the triazole ring in the same compound. Finally, these prepared compounds were characterized by physical and spectroscopic measurements such as melting point, thin layer chromatography (m.p., TLC) infrared spectroscopic measurements FT-IR, and nuclear magnetic resonance spectra of some compounds¹H-NMR.

Keywords: ortho-carboxybenzaldehyde, triazole, azetidinone.

This is an open access article under the CC BY 4.0 license (<u>http://creativecommons.org/licenses/by/4.0/</u>).

INTRODUCTION

The chemistry of heterocyclic compounds is a separate field of organic chemistry with a long history and future prospects. During this time, heterocyclic chemistry progresses the large number of compounds that have biological efficacy and therapeutic significance and synthetic methods to the synthesis of drugs. (Joule and Mills, 2010; D'Souza *et al.*, 2021)

Therefore, among the heterocyclic compounds triazoles represents a class of compounds key component of noteworthy course due to their applications in areas as different as pharmacology, (Kaur *et al.*, 2017) industry, (Lazar *et al.*, 2014) agriculture, (Toda *et al.*, 2021) It is known that the vast majority of the drugs acquire derivatives of heterocyclic compounds as active ingredients. Mainly triazole the interest in this course of compounds is detailed by a wide range of biological activities; an immense number of them are already utilized in practical medicine as drugs, for example, voriconazole, triazolam, fluconazole, itraconazole, etc. (Wang *et al.*, 2014; Zhang *et al.*, 2014; Khan *et al.*, 2015; Galstyan *et al.*, 2019). In addition to its use as an anticancer, (Pokhodylo *et al.*, 2013) anti-HIV, (Feng *et al.*, 2021) antibacterial, (Santhanalakshmi *et al.*, 2020) antioxidant, (Saad *et al.*, 2018) antimalarial, (Batra *et al.*, 2018) anti-inflammatory, (Kotla and Chunduri, 2013) antifungal, (Harkala *et al.*, 2014) antitubercular, (Al-Jawady *et al.*, 2018) pesticides and herbicides, (Shneine and Alaraji, 2016) plant growth regulators, (Mohammad *et al.*, 2007)

It is well known that the Schiff bases are characterized when a carbonyl compound is condensed with a primary amine (Ghosh *et al.*, 2019) which have a lot of applications in several fields such as inorganic chemistry, biological chemistry, and organic chemistry. Altogether, they symbolize extremely frequently utilized and useful scaffolds in medicinal chemistry. (Saleh *et al.*, 2019) which react with different reagents to give heterocyclic compounds.

Finally, we are interested in heterocyclic compounds as we found that four-membered ring azitidinones derivatives are a key component group of heterocyclic compounds that have a wide range of biological activities it acts as anticancer, (Salunkhe and Piste, 2014) antimicrobial, (Bagherwal *et al.*, 2011) antibacterial, antifungal, (Patel *et al.*, 2011) and anti-inflammatory, (Rajasekaran *et al.*, 2010) These compounds were prepared through the reaction of Schiff bases with chloroacetylchloride.

EXPERINENTAL

All reagents and compounds are from fluka and BDH. Melting points were measured using an open capillary tube on Stuart SMP30 Melting point apparatus and they were uncorrected. The purity of the compounds was confirmed by TLC using silica gel and visualized in iodine. FT-IR spectra, fourier transform infrared SHIMADZU (8400) in the region between 400-40 cm⁻¹ by using potassium bromide (KBr disc). ¹H-NMR spectra were recorded by Bruker ultra-shield 400 MHz origin: University of Ghazi Othman Pasha in Turkey and are reported in ppm (δ) DMSO-d₆ was used as a solvent with TMS as an internal standard.

General procedure for synthesis of ester compound.

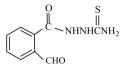
Synthesis of ethyl-2-formylbenzoate (2): (Farooq and Ngaini, 2018; Jin, 2008; Kshirsagar *et al.*, 2009)



In round bottom flask, a mixture of (1.50 g, 0.01 mole) ortho-carboxy benzaldehyde (1) and (25ml) of absolute ethanol was added dropwise (1ml) of concentrated sulfuric acid with stirring and cooling, then refluxed for (6) hours, (monitored by TLC) the solvent system is (4:1) benzene: MeOH. After completion the reaction mixture was cooled and poured into crushed ice, then treated

with sodium bicarbonate with stirring to obtain the solid product, that was collected washed with water and recrystallized from ethanol as a white powder the product is (75%) (m.p. 62-63 °C).

General procedure for synthesis of thiosemicarbazide derivative. Synthesis of 2-(2-formylbenzoyl)hydrazine-1-carbothioamide (3): (Farag *et al.*, 2010)



To a mixture of ester compound (2) (1.78 g, 0.01 mole) in (25ml) of absolute ethanol was added (1.36 g, 0.015 mole) of thiosemicarbazide, then refluxed for (15) hours. (Monitored by TLC) the solvent system is (4:1) benzene: MeOH, after completion, filtered the hot mixture and the mixture was evaporated to its half volume, then let it overnight. Solid separated, which was filtered off washed with cold ethanol and recrystallized from ethanol to give the product as a white, (84%), with (m.p. 199-200 °C).

General procedure for synthesis of triazole compound. Synthesis of 2-(5-sulfanyl-4H-1,2,4-triazol-3-yl) benzaldehyde (4): (Cretu *et al.*, 2010)

A mixture of thiosemicarbazide derivatives (3) (2.23 g, 0.01 mole) and 2N sodium hydroxide solution (8%, 25 mL) was heated under reflux for 4 h., the reaction mixture was cooled and poured into crushed ice, then neutralized with 10% dilute solution of HCl. The crude product was filtered off, washed with water and recrystallized from ethanol to afford the product as a white, (m.p. 247-249 °C), with yield (95%).

SH

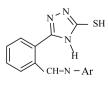
General procedure for the synthesis of Schiff bases.

Table 1: Physical properties of compounds (5a-e).

Synthesis of 5-(2-{[(4- substituted phenyl)imino]methyl}phenyl)-4H-1,2,4-triazole-3-thiol (5a-e): (Khattab *et al.*, 2007; Al-Ne'aimi *et al.*, 2012)

A mixture of compound (4) (1.50 g, 0.01 mole) and substituted amines (0.01 mole) in (20 ml) methanol. Two drops of acetic acid were added to the mixture, the mixture was refluxed for (6) hours (monitored by TLC) the solvent system is (4:1) benzene: MeOH, after completion, filtered the hot mixture and the mixture was evaporated to its half volume, then let it overnight. Solid separated, which was filtered off washed two times with (10 ml) of cold water and recrystallized from absolute ethanol to give the compounds (5a-e). Physical data of compounds (5a-e) are listed in (Table 1), Scheme (1).

Comp. No.	Ar	M.P (°C)	Yield %	Colour
5a		230-232	64	Gray
5b		189-191	70	Brown
5c	Соон	209-211	60	White
5d		220-222	58	White
5e	\swarrow_{s}^{N}	178-180	53	Brown



General procedure for the synthesis of azetidin-2-one compounds.

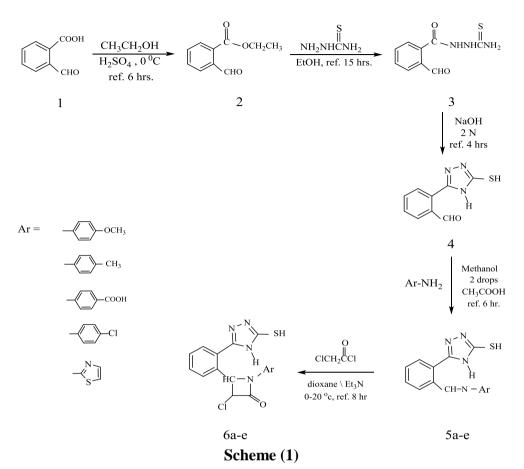
synthesis of 3-chloro-1-(4- substituted phenyl)-4-[2-(5-sulfanyl-4H-1,2,4-triazol-3-yl) phenyl]azetidin-2-one (6a-e): (Baviskar *et al.*, 2009; Al-Jawady and Younis, 2017).

To a stirred solution of compounds (5a-e) (0.001mole) in 20 ml of dry 1,4-dioxane, triethylamine (0.05 ml, 0.001 mole) and chloroacetylchloride (0.1 ml ,0.001 mole) were added slowly dropwise with stirring at 0-20 °C. The reaction mixture was kept at room temperature for 30 minutes. Then reflux for (8) hours (monitored by TLC) the solvent system is (4:1) benzene: MeOH, the residue obtained after removal of the solvent under vacuum poured into 50 ml ice-cold water with stirring, solid separated filtered off recrystallized from ethanol to give compounds (6a-e). Physical data are listed in (Table 2), Scheme (1).

Table 2: Physical	l properties of	compounds (6a-e).
-------------------	-----------------	-------------------

Comp. No.	Ar	M.P (°C)	Yield %	Colour
ба		154-156	57	Gray
6b	CH3	148-150	54	Brown
6c	_Соон	165-167	62	White
6d	-Cl	132-134	63	Brown
бе	\swarrow_{s}^{N}	162-164	43	Brown





RESULTS AND DISCUSSION

Ortho-carboxybenzaldehyde was used as a synthone for this work used for synthesis of ester (2) by refluxing in ethanol in presence of conc. sulfuric acid, the ester (2) was characterized by physical and spectral data. The FT-IR spectrum revealed stretching absorption bands at 1782 cm⁻¹ for carbonyl of ester (C=O) and 1703 cm⁻¹ for carbonyl of aldehyde, and stretching absorption bands at 1141, 1288 cm⁻¹ for sym. and a sym. of C-O bond, thus we noticed that the carboxyl group was disappeared. (Sherbeh *et al.*, 1985)

The ¹H-NMR spectrum for compound (2) in (DMSO-d6) in ppm showed significant peaks as the following a triplet peak at (1.25) ppm for protons of (CH₃) group, and quaternary peak at (3.89) ppm for protons of (CH₂) group, and a signal peak at (10.4) ppm for aldehydic proton and there is a multiple peak at (7.68-7.91) ppm for aromatic protons. (Table 5), Fig. (1).

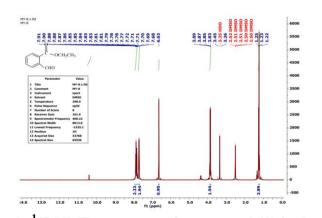


Fig. 1: ¹H-NMR spectrum of compound (2) is shown

The ester (2) was treated with thiosemicarbazide gave compound (3), the thiosemicarbazide derivative proved structure through the FT-IR spectrum revealed stretching absorption bands at 1683 cm⁻¹ for carbonyl of amide (C=O) and 1743 cm⁻¹ for carbonyl of aldehyde, and stretching absorption bands at 3431,3311,3277, and 3180 cm⁻¹ for N-H and NH₂ groups and bending absorption bands at 1230, 819 cm⁻¹ for C=S and C-S bond respectively.

The thiosemicarbazide derivative (3) was transformed to the triazole (4) by heating with 2N sodium hydroxide solution. The IR spectrum of the latter product confirmed function bands at 3431 and 2841 cm⁻¹ corresponding to a N-H and SH functional groups for triazole ring, respectively. Similarly, to a band at 1680 cm⁻¹ for carbonyl of aldehyde, and 821 cm⁻¹ for C-S bond. (Kotla and Chunduri, 2013). Its ¹H-NMR spectrum displayed signals peak at (11.2) and (13.31) ppm corresponding to NH and SH protons, respectively, similarly to a multiple band at (7.47-8.27) ppm for aromatic protons. (Table 5), Fig. (2).

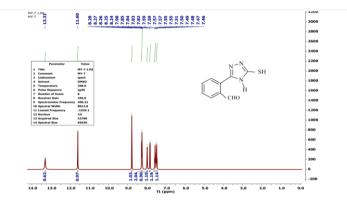
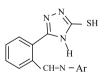


Fig. 2: ¹H-NMR spectrum of compound (4) is shown

Schiff bases compounds (5a-e) were prepared by reaction of compound (4) with different aromatic amines. The structure of these Schiff bases was established on the bases of their spectral data. The FT-IR spectra of Schiff base (5a-e) compounds confirmed an absorption seemed at (1597-1641) cm⁻¹ for the new bond C=N, and there is a bending absorption seemed on the range of (634-713) cm⁻¹ for the C-S group. We observed that the aldehydic carbonyl became disappeared, and the stretching absorption of N-H bond appeared at (3306-3431) cm⁻¹. (Table 3).

Table 3: IR spectral data for compounds (5a-e)



Comp.	Ar	IR (KBr) v cm ⁻¹					
No.		C=N	C-S	N-H	Others		
5a		1625	669	3377	1294 asym. 1143 sym. for C-O-C		
5b		1602	669	3431			
5c	— Соон	1610	713	3306			
5d	-Cl	1597	667	3429	759 for C-Cl		
5e	\swarrow_{s}^{N}	1641	634	3309			

Т

he ¹H-NMR spectra, we take the spectrum of compound (5b) as a sample, there is a band at (2.42) ppm for protons of methyl group, and the proton of CH=N group, we noticed it at (8.78) ppm, and there is a multiple peak at (7.47-8.27) ppm for aromatic protons, and there is another peak at (11.6) ppm for the NH group of traizole ring. The S-H band, it appears at (13.31) ppm which disappeared when we added deuterated water. (Table 5), Fig. (3).

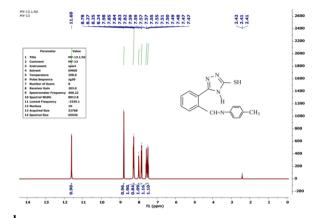


Fig. 3: ¹H-NMR spectrum of compound (5b) is shown

The azetidine compounds (6a-e) that have a four membered ring had been elucidated at the bases in their spectral data. The FT-IR spectra confirmed an absorption at (742-769) cm⁻¹ for C-Cl bond and there may be absorption at (1377-1383) cm⁻¹ for C-N bond and there is an absorption on the range of (1666-1708) cm⁻¹ for a lactam carbonyl and the C-S bond appeared at (682-690) cm⁻¹ and N-H group of traizole seemed at (3315- 3429) cm⁻¹. (Table 4).

Comp.		IR (KBr) v cm ⁻¹						N ^N → SH
No.	Ar	C=O lactam	C-Cl	C-N	C-S	N-H	Others	HC-N Ar
ба		1678	742	1377	688	3363		
6b		1666	750	1381	682	3429		
бс	-Соон	1697	769	1379	690	3315	1776,3344 for C=O, OH acid	
6d	-Cl	1678	750	1383	686	3402		
бе	$\neg \langle s \rangle$	1708	754	1377	686	3348		

Table 4: IR spectral data for compounds (6a-e)

For ¹H-NMR we take compound 6b as a sample for compounds (10-14). There is an absorption at (2.42) ppm for CH₃ group, (3.57) ppm for proton of CH-Cl group and at (4.29) ppm for CH-N group, and for aromatic protons, they regarded at (7.49- 8.11) ppm. The proton of N-H bond, it seems at (11.6) ppm. The S-H band, it appears at (13.31) ppm which disappeared when we added deuterated water. (Table 5), Fig. (4).

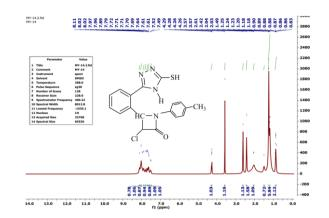


Fig. 4: ¹H-NMR spectrum of compound (6b) is shown

Table 5: ¹H-NMR spectral data for compounds

Comp. No.	¹ H-NMR δ (ppm) DMSO- ₆
2	1.25, t,3H, (CH ₃), 3.89, q, 2H, (CH ₂), 10.4, s,1H, (CHO), 7.68-7.91, m,4H, (ArH)
4	7.46-8.27, m,4H, (ArH), 11.6, s, 1H, (N-H), 13.31, s,1H, (S-H)
5b	2.42, s,3H, (CH ₃), 8.78, s,1H, (CH=N), 7.47-8.27, m, 4H, (ArH), 11.6, s,1H, (N-H), 13.31, s,1H, (S-H)
бb	2.42, s,3H, (CH ₃), 3.57, s,1H, (CH-Cl), 4.29, s,1H, (CH-N), 7.49-8.11, m, 4H, (ArH), 11.6, s,1H, (N-H), 13.31, s,1H, (S-H)

REFERENCES

- Al-Jawady, M.S.; Younis, Sh.A. (2017). Synthesis and evaluation of antibacterial activity of 1,3,4thiadiazol derivatives containing benzimidazole moiety. *Int. J. Res. Rev.*, **X**(2), 28-35.
- Al-Jawady, M.S.; Mohammed, S.J.; Sheat, A.M. (2018). Synthesis, characterization and antimicrobial evaluation of some new heterocyclic compounds using citric acid as a synthone. *Pak. J. Sci. Ind. Ser. A: Phys. Sci.*, 61A(2), 66-73.
- Al-Ne'aimi, M.M.; Al-Khuder, M.M.; Mohammed, S.J. (2012). Synthesis and characterization of Co (II), Ni (II), Cu (II), Zn (II) and Cd (II) complexes with aroyl hydrazonemonoximes, *Raf. J. Sci.*, 23(4), 51-69.
- Bagherwal, A.; Baldi, A.; Nagar, R.K.; Patidar, D.K. (2011). Synthesis and antimicrobial studies of Azetidinone derivatives from Naphthyl Amine moiety. *Int. J. Chem. Tech. Res.*, 3(1), 274-279.
- Batra, N.; Rajendran, V.; Agarwal, D.; Wadi, I.; Ghosh, P.C.; Gupta, R.D.; Nath, M. (2018). Synthesis and antimalarial evaluation of [1, 2,3]-Triazole-Tethered Sulfonamide-Berberine Hybrids. *Chem. Select.*, **3**(34), 9790-9793.
- Baviskar, B.; Baviskar, B.; Chuadhary, S.; Parwani, K.; Balani, P.; Salode, V.; Patil, Sh.; Khadabadi, S.S. (2009). Synthesis of Novel Benzimidazole derivatives as potent antimicrobial agent. *RASAYAN J. Chem.*, 2(1), 186-190.
- Cretu, O.D.; Barbuceanu, S.F.; Saramet, G.; Draghici, C. (2010). Synthesis and characterization of some 1,2,4-triazole-3-thiones obtained from intramolecular cyclization of new 1-(4-(4-Xphenylsulfonyl) benzoyl)-4-(4-iodophenyl)-3-thiosemicarbazides. J. Serb. Chem. Soc. 75(11), 1463–1471.
- D'Souza, A.; Venuprasad, K.D.; Nayak, P.; Poonacha, L.K. (2021). A Review article on Triazoles and its pharmacological activities. *JPRI*, **33**(43A), 309-317.

- Farag, A.M.; Mayhoub, A.S.; Eldebss, T.M.A.; Amr, A.G. E.; Ali, K.A.K.; Abdel-Hafez, N.A.; Abdulla, M.M. (2010). Synthesis and structure-activity relationship studies of Pyrazolebased Heterocycles as antitumor agents. *Arch. Pharm. Chem. Life Sci.*, 343, 384 – 396.
- Farooq, S.; Ngaini, Z. (2018). Methyl-2-formyl benzoate: a review of synthesis and applications. *Currt. Org. Catalysis.*, **5**(3), 205-209.
- Feng, L.S.; Zheng M.J.; Zhao, F.; Liu, D. (2021). 1,2,3-Triazole hybrids with anti-HIV-1 activity. *Arch. Pharm.*, **354**(1),1-15.
- Galstyan, A.S.; Ghochikyan, T.V.; Frangyan, V.R.; Sarfraz, M.; Jacob, C. (2019). Synthesis of New 1,2,4-Triazole derivatives and study of their antinematode activity. *Chem. Bio.*, **53**(3), 147–155.
- Ghosh, P.; Dey, S.K.; Ara, M.H.; Karim, K.M.R.; Islam, A.B.M.N. (2019). A review on synthesis and versatile applications of some selected Schiff bases with their transition metal complexes. *Egypt. J. Chem.*, **62**, Special Issue (Part 2), 523 547.
- Harkala, K.J.; Eppakayala, L.; Maringanti, T.C. (2014). Synthesis and biological evaluation of benzimidazole-linked 1,2,3-triazole congeners as agents. *Org. Med. Chem. Let.*, **4**(14), 1-4.
- Jin, K.Y. (2008). The process of isolating methyl-4-formyl benzoate and dimethyl terephthalate, Internat. Applicat. Published Under the Patent Cooperation Treaty (PCT), WO 2008\044895 A1, 17\4\2008.
- Joule, J.A.; Mills, K. (2010). "Heterocyclic Chemistry". 5th ed., John Wiley and Sons, New York, pp.10-14.
- Kaur, P.; Chawla, A. (2017). 1,2,4-Triazole: A Review of pharmacological activities. *Int. Res. J. Pharm.*, **8**(7), 10-29.
- Khan, I.A.; Ahmada, M.; Aslamb, S.; Saifc, M.J.; Zahoora, A.F.; Naqvia, S.A.R.; Manshaa, A. (2015). Recent advances in the synthesis of triazole derivatives. *AFINIDAD LXXII*, 569, 64-77.
- Khattab, Sh. N.; Hassan, S.Y.; El-Faham, A.; El Massry, A.M.M.; Amer, A. (2007). Reaction of Phthalaldehydic acid with different substituted aniline as well as Hydrazine derivatives. J. *Heterocyclic Chem.*, 44, 617-626.
- Kotla, V. V.; Chunduri, V. R. (2013). Synthesis and antimicrobial activity of novel 1,2,4-triazole derivatives. *Der. Pharmacia. Sinica.*, **4**(3),103-108.
- Kshirsagar, A.; Toraskar, M. P.; Kulkarni, V. M.; Dhanashire, S.; Kadam, V. (2009). Microwave assisted synthesis of potential anti-infective and anticonvulsant thiosemicarbazones. *Int. J. Chem. Tech. Research*, **1**(3), 696-701.
- Lazar, F.; Keita, A.; Ramli, Y.; Karrouchi, K.; Zaoui, Y.; Ansar, M.; Taoufik, J.; Essassi, E. M. (2014). Synthesis of some new 1,2,4-triazole derivatives. *J. Chem. Pharm. Res.*, **6**(12), 754-759.
- Mohammad, A.M.S.; Al-Saleh, H.S.; Ahmed, A.I.; Shindala, M.Y.; Ayoub, M. T.; Al-Jawady, M. S. (2007). Al-Ramah: new plant growth regulators as Cytokinin's used to replace the standard growth regulators in plant tissue culture. Patent No. **774** in 1 \ 4 \ 2007.
- Mohammad, A.M.S.; Hassan, H.A. (2006). Effect of Triazoles and Pentadienoic acid on callus initiation and growth of Lettuce (*Lactuca sativa L.*) Plant Part one: Effect on stem segment with one node. *Raf. J. Sci.*, **17**(9), 108-125.
- Patel, D.; Patel, N.; Kumari, P.; Patel N. (2011). Synthesis and characterization of some new Azetidin-2-ones containing coumarin moiety and their antimicrobial study. *Int. J. Chem.*, 3(2) 117-123.
- Pokhodylo, N.; Shyyka, O.; Matiychuk, V. (2013). Synthesis of 1,2,3-Triazole Derivatives and evaluation of their anticancer activity. *Sci. Pharm.*, **81**, 663–676.
- Rajasekaran, A.; Periasamy, M.; Venkatesan, S. (2010). Synthesis, characterization and biological activity of some novel Azetidinones. *J. Developmental Bio. Tissue Eng.*, **2**(1) 1-5.

- Saad, H.A.R.; Shakir, R.M.; Mahdi, M.H. (2018). Synthesis and thermal electo conductivity of some new triazole derivatives bearing Azo or Azomethain group. *Ibn Al-Haitham J. for Pure and Appl. Sci., IHJPAS*, **31**(3), 88-101.
- Saleh, T.A.K.; Al-Samarrai, R.R.H.; Abdul-Razzaq, N.E. (2019). The antioxidant and antimicrobial activity for some new synthesized Schiff bases derived from ascorbic acid. *J. Res. Pharm. Sci.*, **10**(2), 1510-1515.
- Salunkhe, D.S.; Piste, P.B. (2014). A brief review on recent synthesis of 2-azetidinone derivatives. *Int. J. Pharm. Sci. Res.*, **5**(3), 666-689.
- Santhanalakshmi, K.; Margandan, K.; Jacquline, R.P.; Manivannan P. (2020). An overview of Triazole Scaffold: Synthesis and pharmacological significance (2010-2020). *Eur. J. Molec. and Clin. Med.*, 7(3), 5580-5590.
- Sherbeh, A.K.; Al-Rawy, J.M.A.; Al-Iraqi, M.A. (1985). "Organic Molecular Absorption Spectra". 1st ed., Dar Ibn Al-Atheer for printing and publishing, University of Mosul, Iraq.
- Shneine, J. K.; Alaraji, Y. H. (2016). Chemistry of 1, 2, 4-Triazole: A review article. *Int. J. Sci. Res.* (*IJSR*), **5**(3), 1411-1423.
- Toda, M.; Beer, K.D.; Kuivila, K.M.; Chiller, T. M.; Jackson, B. R. (2021). Trends in agricultural Triazole Fungicide use in the United States. 1992–2016 and Possible implications for antifungal-resistant fungi in human disease. *Environm. Heal. Perspect.*, **129**(5), 1-12.
- Wang, Y.; Xu, K.; Bai, G.; Huang, L.; Wu, Q.; Weihua Pan, W.; Yu, S. (2014). Synthesis and antifungal activity of novel triazole compounds containing piperazine moiety. *Molecules*, 19, 11333-11340.
- Zhang, H. Z.; Damu, G. L.V.; Cai, G.X.; Zhou, C.H. (2014). Current developments in the syntheses of 1,2,4-Triazole Compounds. *Curr. Org. Chem.*, **18**(3), 359-406.

تحضير بعض مشتقات الترايازول الجديدة باستعمال اورثو – كاربوكسى بنزالديهايد كمادة أولية

الملخص

في هذا العمل تم تحضير حلقة 4,2,1- ترايازول من خلال ادخال المادة الأولية اورثو – كاربوكسي بنزالديهايد في تفاعل الاسترة والتي تعرف باسترة فيشر في الايثانول كمذيب وبوجود حامض الكبريتيك المركز ومن ثم ادخال الاستر الناتج (2) في تفاعل تكاثف مع الثايوسيمسكاربازيد بوجود الايثانول كمذيب لينتج عن هذا التفاعل مركب الثايوسيميكاربازيد (3) الذي سيتم إدخاله في تفاعل تكاثف مع الثايوسيمسكاربازيد بوجود الايثانول كمذيب لينتج عن هذا التفاعل مركب الثايوسيميكاربازيد (3) الذي سيتم إدخاله في تفاعل تكاثف مع الثايوسيمسكاربازيد بوجود الايثانول كمذيب لينتج عن هذا التفاعل مركب الثايوسيميكاربازيد (3) الذي سيتم إدخاله في تفاعل حولقة باستخدام محلول هيدروكسيد الصوديوم للحصول على حلقة 1,2,1 ترايازول (4) وفيما بعد يتفاعل مركب في تفاعل حركة بالتخدام محلول هيدروكسيد الصوديوم للحصول على حلقة 1,2,1 ترايازول (4) وفيما بعد يتفاعل مركب في تفاعل حركب ترايازول (4) الناتج من المادة الأولية (1) مع امينات اروماتية اولية مختلفة باستعمال الميثانول كمذيب واضافة حامض الخليك للحصول على قواعد شيف المحابل في تفاعل مركب ترايازول (4) الناتج من المادة الأولية (1) مع امينات اروماتية اولية مختلفة باستعمال الميثانول كمذيب واضافة حامض الخليك للحصول على قواعد شيف المحابلة (9-6، ومن ثم ادخال قواعد شيف المحضرة في تفاعل مع كلوريد كلورو اسيتيل بوجود ثلاثي اثيل امين كقاعدة مساعدة للتفاعل لتحضير مركبات الازيتيدينون رباعية الحلقة (بيتا – لاكتام) (6-6) الى جانب حلقة ثلاثي اثيل امين كقاعدة مساعدة للتفاعل لتحضير مركبات الازيتيدينون رباعية الحلقة (بيتا ولايتها ألى الى جانب حلقة الخلي الين الين كنامي أثلاثي الين كقاعدة مساعدة للتفاعل الحرور والي في المركب نفسه. وفي النهاية شخصت هذه المركبات المحضرة من خلال قياس درجة الانصهار ونتبع التفاعل الترايازول في المركب في المركب المركب ولي والي المي القال وربي ألى وربوب المامين كورو المامين والي المركب نفسه. ولم المركبات المركبات المحضرة من خلال قياس درجة الانصهار والي بروي التريا النوبي النوبي النوبي النوبي النوبي المركب المركب المركبات المركبات المحضرة من خلال قياس درجة الانصها وربوبي التفاعل الترليسي المركب الماميسا. المركبات المركبات الموبية لطيف الاشعة تحت الحمراء جلمراء مرامركورافي المركب المركبات. الموبيبة لطيف الاشعة تحت الحمراء المر

الكلمات الدالة: اورثو - كاربوكسى بنزالديهايد، ترايازول، ازيتيدينون.